OPTICAL NETWORK VIDEO TECHNOLOGIES (SHENZHEN) CO., LTD.

Product Datasheet

18-Port Gigabit Uplink Managed PoE Switch

ONV-POE31016PFM



OVERVIEW

The ONV-POE31016PFM series is a Gigabit uplink managed PoE fiber switch independently developed by ONV. It has 16*10/100M RJ45 ports and 2*10/100/1000M RJ45 ports and 2 *100/1000M SFP fiber slot ports (combo port), Port 1-16 can support IEEE 802.3af/at standard PoE power supply, and single port PoE power reaches 30W. The maximum PoE output power is 250W(at-400W), and each port can realize line-speed forwarding.

The ONV-POE31016PFM series adopts a new generation of high-performance hardware and software platforms to provide flexible and cost-effective 100Mbps access and uplink ports. It supports complete security protection mechanisms, complete ACL/QoS policies, and flexible VLAN functions, and is easy to manage and maintain. As a PoE power supply device, it can automatically detect and identify the power-receiving equipment that meets the standard and supply power through the network cable. It can supply power to POE terminal equipment such as wireless AP, webcam, VoIP, visual intelligent building intercom through the network cable, and

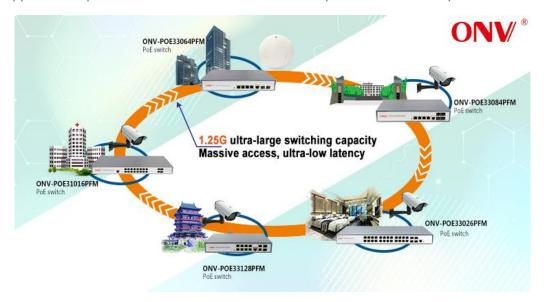


meet the network environment that needs high-density PoE power supply. It is suitable for hotels, campuses, parks, attractions, supermarkets, Factory quarters and small and medium-sized enterprises form a cost-effective network.

FEATURE

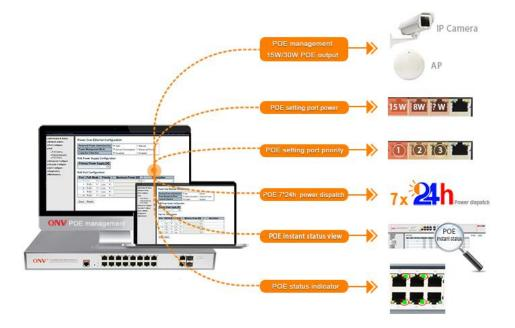
■ 100Mbps access, Gigabit (TP/SFP) combo port uplink

- ♦ All series supports "10/100M Ethernet port and Gigabit TP/SFP port " combination, which enables users to flexibly build networking to meet the needs of various scenarios.
- Support non-blocking wire-speed forwarding.
- ♦ Support full-duplex based on IEEE802.3x and half-duplex based on Backpressure.



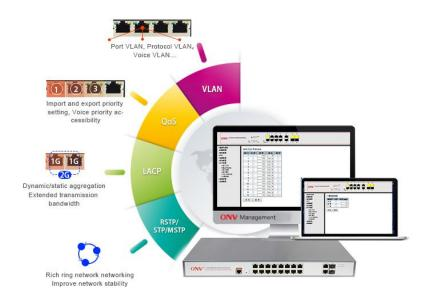
■ Intelligent PoE power supply function

- ♦ 16*10/100Base-TX RJ45 ports, meeting the needs of security monitoring, teleconferencing system, wireless coverage, and other scenarios.
- ♦ IEEE 802.3af/at PoE standard, without damaging non-PoE devices.
- Priority system for PoE port, it will supply power to the high priority level port first when the power budget is insufficient and avoid overwork of the device.
- ♦ PoE network management, realize PoE port power allocation, priority setting, port power status viewing, time scheduling, etc.



Strong business processing capability

- ♦ IEEE802.1Q VLAN, flexible VLAN division, Voice VLAN, and QinQ configuration.
- ♦ QoS, Priority mode based on 802.1P, Port & DSCP, queue scheduling algorithm including EQU, SP, WRR & SP+WRR.
- ♦ ALC, filter data packet through configuring matching rules, processing operation & time permission, and provide flexible and safe access control.
- ♦ IGMP V1/V2 and IGMP Snooping.
- ♦ ERPS/STP/RSTP/MSTP.
- Static and dynamic aggregation.



Security

- ♦ 802.1X authentication.
- ♦ Port isolation,Storm control.
- ◇ IP-MAC-VLAN-Port binding.



■ Stable and reliable

- ♦ Low power consumption, no fan mute design, galvanized steel metal casing.
- ♦ Self-developed power supply, high redundancy design, providing a long term and stable PoE power output.
- ♦ CCC,CE, FCC, RoHS.
- ♦ The user-friendly panel, it can show the device status through the LED indicator of PWR, Link, PoE.



■ Easy operation and maintenance management

- ♦ Web management, CLI command line (Console, Telnet), SNMP (V1/V2/V3).
- ♦ HTTPS, SSLV3, and SSHV1/V2.
- ◇ RMON, system log, LLDP, and port traffic statistics.
- ♦ CPU monitoring, memory monitoring, Ping test, and cable diagnose.

TECHNICAL SPECIFICATION

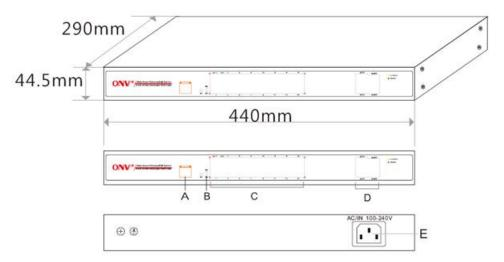
Model	ONV-POE31016PFM	ONV-POE31016PFM-at	
Interface Characteristics			
	16*10/100Base-TX PoE ports (Da	ata/Power)	
Fixed Port	2*10/100/1000Base-T uplink RJ45 ports (Data)		
rixed Foit	2*1000M uplink SFP fiber slot ports (Data)		
	1*Console port (command line)		
	Port 1-16 support 10/100Base-TX	K, port 17-18 support	
Ethernet Port	10/100/1000Base-T, auto-sensing, full/half duplex MDI/MDI-X		
	self-adaption.		
Twisted Pair	10BASE-T: Cat3,4,5 UTP(≤100 m	neter)	
Twisted Pall Transmission	100BASE-TX: Cat5 or later UTP(≤100 meter)		
Halisillission	1000BASE-T: Cat5e or later UTP	(≤100 meter)	
	Gigabit SFP optical fiber interface	e, default matching optical modules	
SFP Slot Port	(optional order single-mode / multi-mode, single fiber / dual fiber optical		
	module. LC)		
Optical Cable	Multi mode: 850nm 0 ~ 550M, sin	gle mode: 1310nm 0 ~ 40KM, 1550nm	
Optical Cable	0 ~ 120KM.		
Chip Parameter			
	IEEE802.3 10BASE-T, IEEE802.3	Bi 10Base-T,	
Network Protocol	IEEE802.3u 100Base-TX,		
	IEEE802.3ab 1000Base-T		

	IEEE802.3z 1000Base-X		
	IEEE802.3x		
Forwarding Mode	Store and Forward(Full Wire Spe	ed)	
Switching Capacity	64Gbps (Non-blocking)		
Forwarding	5.36Mpps		
Rate@64byte			
MAC	16K		
Buffer Memory	4M		
Jumbo Frame	10K		
LED Indicator	Power:PWR(green), Data :Link,Link/Act (yellow), PoE: PoE (green),		
LED Indicator	Speed: SPD (green)		
PoE & Power			
PoE Port	Port 1 to 16 IEEE802.3af/at @ PO	OE	
	PoE working status		
PoE Management	Delay start of power supply		
FOE Management	PoE output priority configuration		
	Scheduling of PoE operation and time		
Power Supply Pin	Defaul :1/2 (+), 3/6 (-),optional:4/5 (+), 7/8 (-)		
Max Power Per Port	30W; IEEE802.3af/at		
Total PWR / Input	250W (AC100-240V)	400W (AC100-240V)	
Voltage	25000 (10100 2400)	400VV (NO 100 240V)	
Power Consumption	Standby:<15W;Full load:<240W	Standby:<20W; Full load:<380W	
Power Supply	Built in power supply,	Built in power supply, AC100~240V	
rower Supply	AC100~240V 50-60Hz 4.1A	50-60Hz 5.0A	
Physical Parameter			
Operation TEMP /	peration TEMP / -20~+55°C;5%~90% RH Non condensing		
Humidity	20 . 00 0,070 0070 IXIT NOIT CONGENSING		
Storage TEMP /	-40~+75°C;5%~95% RH Non condensing		

Humidity	
Dimension (L*W*H)	440*225*44mm
Net /Gross Weight	<2.8kg /<3.5kg
Installation	Desktop,wall mounted,19 inch 1U cabinet installation
Certification & Warra	nty
Port lightning protection	Port lightning protection : 4KV 8/20us,Protection level: IP30
Certification	CCC;CE mark, commercial;CE/LVD EN60950; FCC Part 15 Class B;RoHS
Warranty	3 years, lifetime maintenance.
Network Managemen	t Features
Interface	IEEE802.3X (Full-duplex) Broadcast storm control based on port speed The speed limit of the message flow in the access port. The minimum particle size is 64Kbps.
VLAN	QinQ configuration VLAN based on protocol 4K VLAN based on port, IEEE802.1q
Port Aggregation	LACP, Static aggregation Max 8 aggregation groups and 8 ports per group.
Spanning Tree	STP (IEEE802.1d),RSTP (IEEE802.1w), MSTP (IEEE802.1s)
Multicast	MLD Snooping v1/v2, Multicast VLAN IGMP Snoopingv1/v2/v3, Max 64 multicast groups, Fast log out
Image	Bi-directional traffic mirroring supporting the basic port
QoS	8*Output queues of each port 802.1p/DSCP priority mapping Diff-Serv QoS,Priority Mark/Remark Queue Scheduling Algorithm (SP, WRR, SP+WRR)

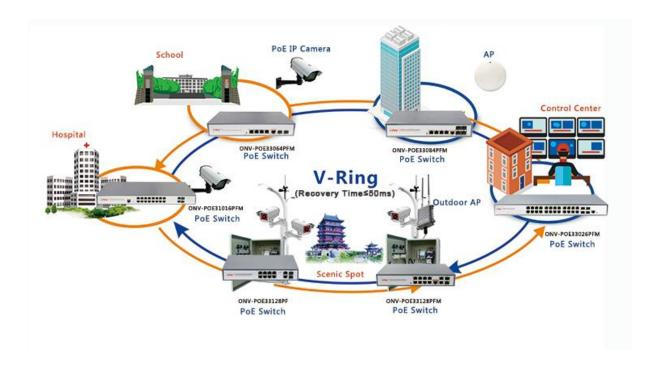
A 01	Port-based Issuing ACL
	L2 to L4 packet filtering, matching first 80 bytes message. Provide ACL
ACL	based on MAC, Destination MAC address, IP Source, Destination IP, IP
	Protocol Type, TCP/UDP Port, TCP/UDP Port Range, and VLAN, etc.
	Port isolation, Storm control.
Security	IP-MAC-VLAN-Port binding
DHCP	DHCP Client, DHCP Snooping, DHCP Relay
	NTP
	SNMP V1/V2C/V3
Management	One-key recovery
	System work log
	Web Management (HTTPS)

DIMENSION



A.Console port B.Working indicator
C. 16* PoE Ports D.2*Gigabit combo ports
E.AC100-240V,50/60Hz

APPLICATION



ORDERING INFORMATION

Model	Description	
ONV-POE31016 PFM	L2 managed PoE fiber switch with 16* 10/100M RJ45 ports and 2*10/100/1000M RJ45 ports and 2*100/1000M SFP fiber slot ports , Port 1-16 can support IEEE 802.3af/at PoE standard, Built-in 250W power supply.	
ONV-POE31016 PFM-at	L2 managed PoE fiber switch with 16* 10/100M RJ45 ports and 2*10/100/1000M RJ45 ports and 2*100/1000M SFP fiber slot ports , Port 1-16 can support IEEE 802.3af/at PoE standard, Built-in 400W power supply.	
Note: PoE switch does not match SFP module by default.		

PACKING LIST

	CONTENT	QTY	UNIT
	18-Port gigabit uplink managed PoE switch	1	SET
PACKING	AC Power Cable	1	PC
LIST	Mounting Kits (Hanging Ear)	1	SET
	User Guide	1	PC
	Warranty Card	1	PC

OPTICAL MODULE INFORMATION

Product	Model	Description	Unit
1.25G Fiber Module	ONV-2630	SFP optical module, 1.25G, multi mode dual fiber 850nm, transmission distance: 550m, LC interface, support DDM function, support hot plug and pull.	PC
	ONV-2632	SFP optical module, 1.25G, single-mode dual fiber 1310nm, transmission distance: 20km, LC interface, support DDM function, support hot plug and pull.	PC
	ONV-2612-T	SFP optical module, 1.25G, single-mode single fiber TX1310nm/RX1550nm, transmission distance: 20km, LC interface, support DDM function, support hot plug and pull.	PC
	ONV-2613-R	SFP optical module, 1.25G, single-mode single fiber TX1550nm/RX1310nm, transmission distance: 20km, LC interface, support DDM function, support hot plug and pull.	PC

www.	onvcom	.com

	ONV-2612-T-S C	SFP optical module, 1.25G, single-mode single fiber TX1310nm/RX1550nm, transmission distance: 20km, SC interface, support DDM function, support hot plug and pull.	PC
	ONV-2613-R-S C	SFP optical module, 1.25G, single-mode single fiber TX1550nm/RX1310nm, transmission distance: 20km, SC interface, support DDM function, support hot plug and pull.	PC
Power Module	ONV-2633	1.25G SFP optical module transfers to 10/100/1000M RJ45 port.	PC

CONTACT US



OPTICAL NETWORK VIDEO TECHNOLOGIES (SHENZHEN) CO., LTD.

Tel: 0086-755-33376606

Fax: 0086-755-33376608

Email: onv@onv.com.cn

Website: www.onvcom.com

Zip: 518000

Headquarter Address: Room 1003, Block D, Terra Building, Futian District, Shenzhen, China

Factory Address: The 4-6th Floor, No. 59, HuaNing Road, Xinwei Community, Dalang Street,

Longhua District, Shenzhen, China

