

# 60W/48V Industrial DIN Rail Power Supply (GWS-DP60-48)

60W Industrial Power Supply



- Power Input: AC 90~264V
- Support production for short circuit/over current/over voltage
- Wide operation temperature range: -40℃~70℃
- 100% full load aging test
- High efficiency, long life time and high reliability
- Meet EMC Standard

### **Application**

- Industrial Control System
- Semiconductor fabrication equipment
- Factory automation
- Electro-mechanical apparatus

#### **Description**

GWS-DP60-48 is one economical slim 60W DIN Rail industrial power supply series, adapting to be installed on TS-35/7.5 or TS-35/15 mounting rails. The entire series adopts the full range AC input from 90VAC to 264VAC and conforms to EN61000-3-2, the norm the European Union regulates for harmonic current.

GWS-DP60-48 is designed with metal housing that enhances the unit's power dissipation. With working efficiency up to 89%, the entire series can operate at the ambient temperature between -40  $^{\circ}$ C to 70  $^{\circ}$ C under air convection. It is equipped with constant current mode for over load protection, fitting various inductive or capacitive applications. The complete protection functions and relevant certificates for industrial control apparatus make GWS-DP60-48 a very competitive power supply solution for industrial applications.

#### **Technical Specification**



Model	GWS-DP60-48		
	Group of Output	1	
	DC Voltage	48V DC	
	Default Output Voltage	48.00-48.2V (VIN: 220VAC / LOAD: 0A)	
	Output Rated Current	1.25A	
	Output Current Range	0-1.25A	
	Output Rated Power	60W	
	Total Peak Output Power	Up to 90W(Sustainable time <u>10</u> S/220VAC)	
	Peak Output Current	1.5A( Sustainable time <u>10</u> S/220VAC)	
Output	Ripple noise	Peak - Peak ≤100mV (Test Method: The terminal shall be in parallel with capacitance of 0.1uF and 47uF, testing at 20MHz)	
	Output Regulation Range	DC47~56V	
	Stabilized Voltage Precision	±1% (@ 90-264Vac input, 100% load)	
	Line Regulation	±0.5% (@ 90-264Vac input, 100% load)	
	Load Regulation	±1% (@ 90-264Vac input, 100% load)	
	Temperature Coefficient	±0.03%/℃	
	Output Start Time	< 1.5S @ 115VAC	
	Output Hold Time	> 20ms @ 115VAC,	
		> 125 ms @ 230Vac (100% load )	
	Voltage Overshoot	≤5%	
Input	Input Voltage Range	90~264VAC	
	Input Rated Voltage Range	100~240VAC	
	Frequency Range	47Hz~63Hz	
	Rated Frequency	50/60Hz	
	Starting Voltage	90V AC	
	Efficiency	> 85.0% @ 115Vac, > 89.0% @ 230Vac	
	Input Current	< 1.40A @ 115Vac, < 0.80A @ 230Vac	
	Inrush Starting Current	< 20A @ 115Vac,	
		< 35A @ 230Vac	
	Power Factor	PF>0.6 (at full load)	





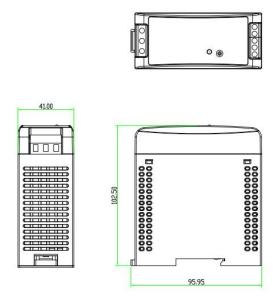
		78~07W Swing machine (Testing method:
Output	Over power	78~97W Swing machine (Testing method: Increase the output current until enabling the protection. Protection mode:Swing machine, Self-recovery after over-power released.)
	Over voltage	57~70V Swing machine (Short circuit the Pin1-2 of U8, swing machine. Output recovery to normal after removing the short circuit) Note: Do not use external voltage.
	Over current	1.5~1.875A Swing machine (Testing method: Increase the output current until enabling the protection. Protection mode:Swing machine, Self-recovery after over-current released.)
		It achieves the long-term short circuit by connecting a sufficient cross-sectional area copper cable (Length at 15cm±5cm) with power output port. Self-recovery to normal after removing the short circuit.
Operation Temperature and Humidity		-40~70℃; 20%~95%RH
Storage Temperature and Humidity		-40℃~85℃; 10%~95%RH non-condensing
Libration		Frequency range: 10 ~ 500Hz, Acceleration: 2G, Each sweep cycle 10min. Six sweeps along the X, Y, and Z axis
		Acceleration: 20G, Duration time: 11mS, Three shocks along X, Y and Z axis
Altitude		2000m
Security Standard		GB4943/EN60950 ■Reference □Certification
Dielectric Strength		Input—Output:3KVAC/10mA; InputCase:1.5KVAC/10mA; OutputCase:0.5KVDC/10mA Time for each testing is 1min.
Grounding Test		Test Condition: 32A/2min; Ground bond: < 0.1 ohms.
I eakage Current		Input to GND ≤3.5mA; Input to output ≤0.25mA (Input 264Vac, 63Hz)
Insulation Resistance		Input—Output: 10M ohms;
	Operation Temperature Storage Temperature ar Libration  Surge Altitude  Security Standard  Dielectric Strength  Grounding Test  Leakage Current	Over power  Over voltage  Output  Over current  Short circuit  Operation Temperature and Humidity  Storage Temperature and Humidity  Libration  Surge  Altitude  Security Standard  Dielectric Strength  Grounding Test  Leakage Current




# GWS-DP60W

	EMI	Conducted Interference	EN55022, EN55024, FCC PART 15 CLASS B
	EIVII	Radiated Interference	EN55022, EN55024, FCC PART 15 CLASS B
	Harmaonic current		EN61000-3-2 CLASS D
		Conducted Emission	EN61000-4-6 Level3
	EMS	Radiated Emission	EN61000-4-3 Leve3 criterion B
		Power Frequency Emission	EN61000-4-8 Level3
		Electrostatic Emission	EN61000-4-2 Level4 criterion B
		EFT	EN61000-4-4 Level4 criterion B
		Surge	EN61000-4-5 Level4 criterion B
		Dip and Interruption	EN61000-4-11
Dimension (L*W*H)			93*102.5*41mm

# **Dimension**

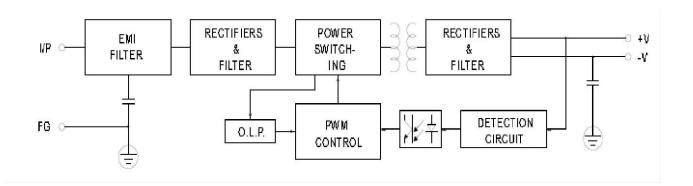




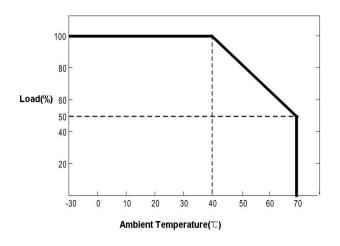
Page 4 of 6



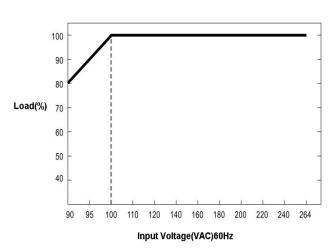
## **Block Diagram**



## **Derating Curve**



## **Static Characteristic Curve**



## **Contact Us**

Tel: 0086-755-33376606 Fax: 0086-755-33376608 Email: onv@onv.com.cn Website: www.gwsdz.com/

Zip: 518000

Headquarter Address: Room 1003, Block D, Terra Building, Futian district, Shenzhen, China Factory Address: The 4-6th Floor, A building, SenYuTai (Science&Technologoy) Park, HuaNing

Road, Dalang sub-district, Longhua district, Shenzhen, China



